

Key Points for Policy-Makers

THE COSMETICS INDUSTRY







Rachel Wynberg and Sarah Laird

November 2015

SUMMARY OF KEY POINTS

MARKETS, COMPANIES AND PRODUCTS

- Although growing, natural ingredients represent only 7% of the overall market. Amounts of natural ingredients used in products range from extremely small to substantial for active ingredients that have an effect. Nearly 75% of 'natural' products have only a small amount of natural ingredients, usually incorporated for marketing purposes.
- Brazil and China are the fastest growing natural personal care markets.
- Markets for cosmetic products using natural ingredients are growing but remain a small part of the overall cosmetics industry.
- Revenues of the top ten cosmetic companies amounted to around \$121 billion in 2013.
- In the natural personal care segment, ten companies represent nearly 50% of total market sales. In 2014 the top five claimed 29% of market share.

TRENDS IN RESEARCH AND DEVELOPMENT

- Investments and approaches to research and development (R&D) vary enormously.
- Patents have become an increasingly important part of R&D strategies. Natural ingredients and extracts accounted for 49% of all patent activity in the personal care industry between 1990 and 2009, 34% attributed to plants.
- Most species mentioned in patents are those long established in the trade, with *Aloe vera* by far the most ubiquitous.

RESEARCH AND MARKET CHANGES

- Research strategies and markets have changed considerably over the past fifty years, moving towards increased use of cultivated resources, more sophisticated technologies, greater use of certification tools and rising affluence among consumers.
- Some wild collection occurs for new species, for those used in small amounts, or for wild species with higher levels of active compounds than those cultivated.

ETHICAL AND SUSTAINABLE SOURCING

- Sustainability and ethical issues have become central to this industry and have considerable marketing value. The extent to which companies embrace these approaches differs depending on their size, markets, brands and philosophies.
- There is continued reliance on new and exotic ingredients from collections, and through re-invigorating research.
- ABS requirements and ethical sourcing approaches are gradually being integrated into contracts between companies and suppliers.

USE OF TRADITIONAL KNOWLEDGE

- There is interest in traditional knowledge for marketing, efficacy, new products and harvesting protocols, alongside increasing consumer interest in 'exotic' ingredients that are natural and indigenous. Knowledge is mostly sourced from existing literature rather than through new investigations.
- The use of traditional knowledge may also be viewed as a hazard by some companies because of the difficulties of obtaining prior informed consent (PIC), negotiating agreements and identifying knowledge holders.

INDUSTRY AND ABS


- Discussions about ABS have advanced significantly in this sector in recent years, along with enhanced levels of awareness and engagement.
- Despite these advances, there remains a great deal of uncertainty and an absence of understanding about ABS, with many companies adopting a 'wait and see' approach.
- Some companies are beginning to define for themselves ways to integrate ABS into their collecting activities and R&D strategies.
- Companies still need a great deal of support and guidance to understand and implement ABS measures.

COMMONLY USED PLANT-DERIVED INGREDIENTS





OILS





NATURAL

INGREDIENTS

Moisturisers, emollients

Coconut oil (Cocos nucifera)



COLOURANTS

Indigo extract (*Indigofera spp*) Curcuma extract (*Curcuma spp*) Henna extract (*Lawsonia inermis*) Marigold extract (*Tagetes spp*)

Colouring



ESSENTIAL OILS

Patchouli oil (Pogostemon cablin)
Citronella oil (Cymbopogon winterianus)
Sandalwood oil (Santalum album)
Bergamot oil (Citrus aurantium)
Rosemary oil (Rosmarinus officinalis)
Rose oil (Rosa damascena)
Mint oil (Mentha piperita)
Jasmine oil (Jasminum officinale)
Vetiver oil (Chrysopogon zizanioides)

Fragrances



GUMS

Gum arabic (*Acacia spp*) Gum tragacanth (*Astralagus spp*) Guar gum (*Cyamopsis spp*) Locust bean gum (*Ceratonia siliqua*)

Stabilisers, adhesive agents, jelly lubricants, suspending agents, thickeners, binders



EXTRACTS AND SAPS

Aloe sap (*Aloe vera*) Açai fruit extract (*Euterpe oleracea*) Baobab fruit extract (*Adansonia digitata*) Guarana extract (*Paullinia cupana*)

Moisturisers, emollients



FATS AND WAXES

Cocoa butter (*Theobroma cacao*) Carnauba wax (*Copernicia prunifera*) Candelilla wax (*Euphorbia spp*)

Moisturisers, emulsifiers

MARKETS, COMPANIES AND PRODUCTS

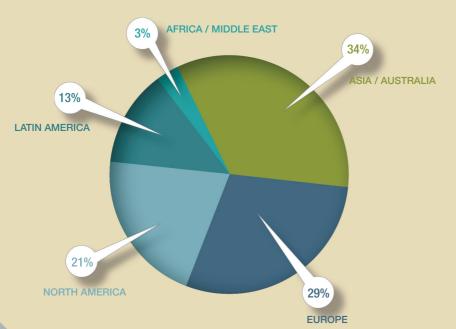


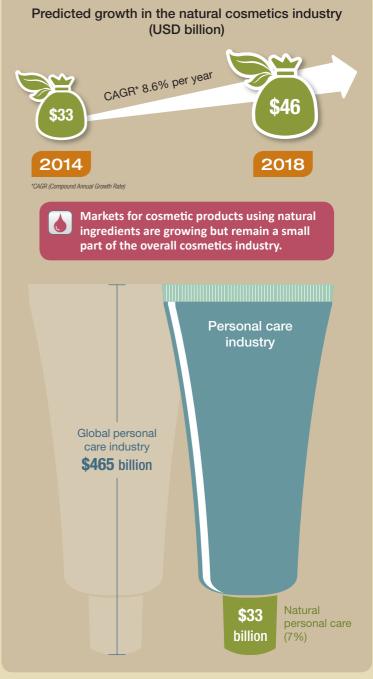
Although growing, natural ingredients represent only 7% of the overall market. Amounts of natural ingredients used in products range from extremely small to substantial for active ingredients that have an effect. Nearly 75% of 'natural' products have only a small amount of natural ingredients, usually incorporated for marketing purposes.

6

Brazil and China are the fastest growing natural personal care markets.

Sales of natural personal care products by region – 2013







Revenues of the top ten cosmetic companies amounted to around \$121 billion in 2013.

Top ten cosmetic companies 2013

2013 sales (USD million)























In the natural personal care segment, ten companies represent nearly 50% of total market sales. In 2014 the top five claimed 29% of market share.

Top five natural cosmetics companies 2014

2014 sales (USD billion)













TRENDS IN RESEARCH AND DEVELOPMENT



Investments and approaches to R&D vary enormously.



There is a greater focus on natural fragrances and make-up.



Some companies use minimal technology to process raw materials to produce simple products for local sale. Research and innovation do not typically form part of the activities of such companies.



Consumers are demanding and companies increasingly supply proof of efficacy.



Some multi-national companies have very large R&D budgets, undertaking advanced research on new ingredients and delivery systems.



There is increased attention to delivery systems that stabilise, protect and enhance cosmetic activities on the skin.



There is constant innovation to differentiate products, including use of well-known ingredients in new ways.



Heightened cross-overs are evident between cosmetics, biotechnology, pharmaceuticals (cosmeceuticals) and food (nutricosmetics or 'beauty foods').



Natural brands are upgrading their portfolio with organic lines.

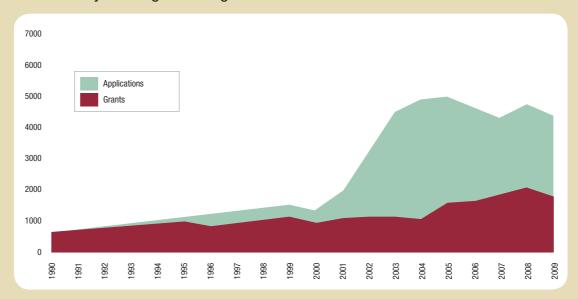


Probiotics and microorganisms are of increasing research interest.

Patents have become an increasingly important part of R&D strategies. Natural ingredients and extracts accounted for 49% of all patent activity in the personal care industry between 1990 and 2009, 34% attributed to plants.



Patent activity involving natural ingredients



6

Most species mentioned in patents are those long established in the trade, with *Aloe vera* by far the most ubiquitous.









Plants listed in patent applications for cosmetic use (1976 – 2010)


SPECIES		PUBLICATIONS ¹	CLAIMS ²	SPECIES	PUBLICATIONS ¹	CLAIMS ²
1	Aloe vera	6730	12879	11 Helianthus annuus	584	1732
2	Glycine max	926	1249	12 Mentha piperita	578	650
3	Centella asiatica	915	3415	13 Calendula officinalis	555	618
4	Ginkgo biloba	913	2081	14 Salvia officinalis	554	673
5	Camellia sinensis	826	1382	15 Olea europaea	548	1610
6	Glycyrrhiza glabra	800	1463	16 Matricaria chamomilla	505	466
7	Vitis vinifera	797	1699	17 Arnica montana	477	682
8	Simmondsia chinensis	651	517	18 Citrus unshiu	474	194
9	Rosmarinus officinalis	647	1660	19 Panax ginseng	464	909
10	Vitellaria paradoxa	637	369	20 Zea mays	461	995

^{1 &#}x27;Publication' refers to publication of patent applications, not an issued patent;

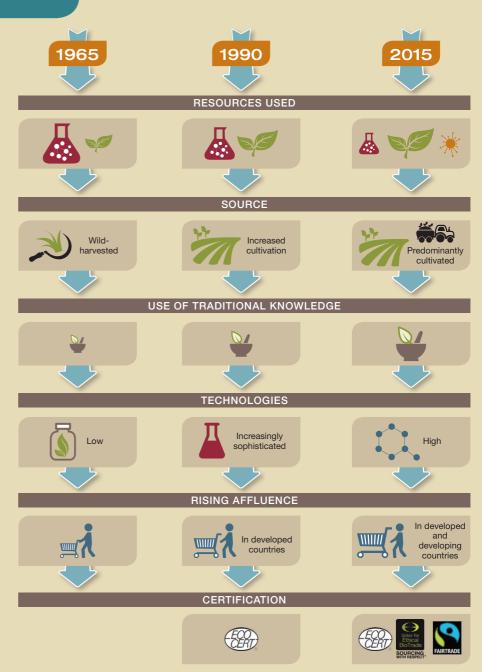
^{2 &#}x27;Claim' refers to the scope of the protection covered by a patent, or the protection sought in a patent application.

RESEARCH AND MARKET CHANGES

Research strategies and markets have changed considerably over the past fifty years, moving towards increased use of cultivated resources, more sophisticated technologies, greater use of certification tools and rising affluence among consumers.



Some wild collection occurs for new species, for those used in small amounts, or for wild species with higher levels of active compounds than those cultivated.



ETHICAL AND SUSTAINABLE SOURCING







Sustainability and ethical issues have become central to this industry and have considerable marketing value. The extent to which companies embrace these approaches differs

marketing value. The extent to which companies embrace these approaches differs depending on their size, markets, brands and philosophies.

Awareness of ethical sourcing of biodiversity in France, Germany, the UK and USA

2009



There is continued reliance on new and exotic ingredients from collections, and through reinvigorating research.

When we approach potential new supplier communities, we consider three questions:
Is the ingredient of high quality? Does its collection and production empower the community?
Do harvesting methods protect the environment?

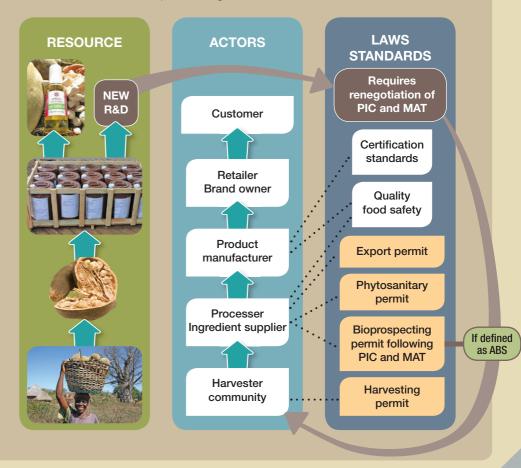
– Estee Lauder CorporateResponsibility Report, 2012

6

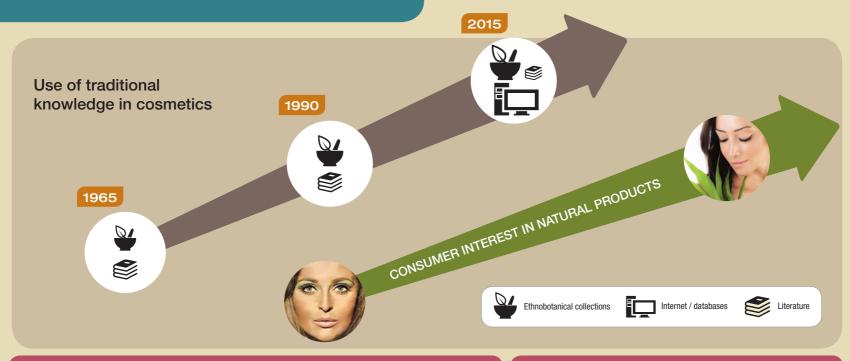
ABS requirements and ethical sourcing approaches are gradually being integrated into contracts between companies and suppliers.

Developing a baobab oil

Developing a baobab oil product in South Africa requires not only a bioprospecting permit, which is issued upon proof of benefit sharing and PIC, but also a variety of other measures and standards. Any new R&D on the oil will require a renegotiation of ABS terms.

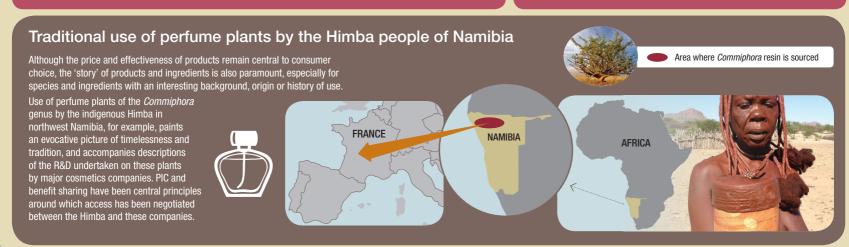


USE OF TRADITIONAL KNOWLEDGE



There is interest in traditional knowledge for marketing, efficacy, new products and harvesting protocols, alongside increasing consumer interest in 'exotic' ingredients that are natural and indigenous. Knowledge is mostly sourced from existing literature rather than through new investigations.

The use of traditional knowledge may also be viewed as a hazard by some companies because of the difficulties of obtaining PIC, negotiating agreements and identifying knowledge holders.



INDUSTRY AND ABS





- Discussions about ABS have advanced significantly in this sector in recent years, along with enhanced levels of awareness and engagement.
- Despite these advances, there remains a great deal of uncertainty and an absence of understanding about ABS, with many companies adopting a 'wait and see' approach.





- Some companies are beginning to define for themselves ways to integrate ABS into their collecting activities and R&D strategies.
- Companies still need a great deal of support and guidance to understand and implement ABS measures.









SOURCES

Page 3

Lubbe, A. and Verpoorte, R. 2011. Cultivation of Medicinal and Aromatic Plants for Speciality Industrial Materials. Industrial Crops and Products 34:785-801.

Page 4

Parsippany, N.J. 2013. At \$29+ billion, the Global Natural Product Care Market is Naturally Strong, say Kline. KlineGroup.com; Szalai, I. 2015. Evolving Habits in Global Beauty. In-Cosmetics, Barcelona. Euromonitor International; Kline, 2014. Natural Personal Care Fact Sheet.

Page 5

WWD, 2013. The 2013 Beauty Inc Top 100. Women's Wear Daily; Kline, 2014. Natural Personal Care Fact Sheet; AdBrands, 2015. The World's Top Beauty Companies: Estimated 2014 Beauty Revenues, http://www.adbrands.net/sectors/sector_personalcare.htm; L'Oréal, 2015. Annual Results 2014. News Release, February 12.

Page 6

Wynberg, R. and Laird, S. 2013. Bioscience at a Crossroads. Implementing the Nagoya Protocol on Access and Benefit Sharing in a Time of Scientific, Technological and Industry Change. The Cosmetics Sector. CBD, Montreal.

Page 7

UEBT, 2010. A Review of Patent Activity in the Cosmetics Sector in the Context of the Ethical Sourcing of Biodiversity: Trends in Patent Activity in the Cosmetics and Perfume Sectors. Union for Ethical Biotrade, Amsterdam; Oldham, P., Hall, S. and Forero, O. 2013. Biological Diversity in the Patent System. PLoS ONE 8(11):e78737.

Page 9

UEBT, 2014. UEBT Biodiversity Barometer 2009 – 2014. Union for Ethical Biotrade, Amsterdam. http://ethicalbiotrade.org/dl/barometer/UEBT_Biodiversity_Barometer_2014.pdf. Wynberg, R. and Laird, S. 2014. Access and Benefit Sharing for Baobab Fruit, Oil and By-products in South Africa. A Briefing Document. PhytoTrade Africa.















www.abs-initiative.info



www.bio-economy.org.za



www.peopleandplants.org

The Access and Benefit-Sharing Key Points for Policy-Makers series has been produced to provide governments, companies, researchers, communities and others with background information to assist with the development of access and benefit-sharing measures to implement the Nagoya Protocol. The briefs are organised around central, key points on trends and practices in markets, research and development, and ABS. More detailed information on these sectors can be found at: www.bio-economy.org.za; www.abs-initiative.info; www.peopleandplants.org; CBD Bioscience at a Crossroads policy briefs: https://www.cbd.int/abs/policy-brief/default.shtml/; and in the upcoming book: http://www.routledge.com/books/details/9781138779099/

Acknowledgements: Sincere thanks are due to the many individuals who contributed comments and insights to the development of this brief. In particular, we would like to thank Tobias Dierks, Maria Julia Oliva, Jaci van Niekerk and Paula Wood for their support and assistance with editing, review, research and design.

For further information please contact: abs-initiative@giz.de